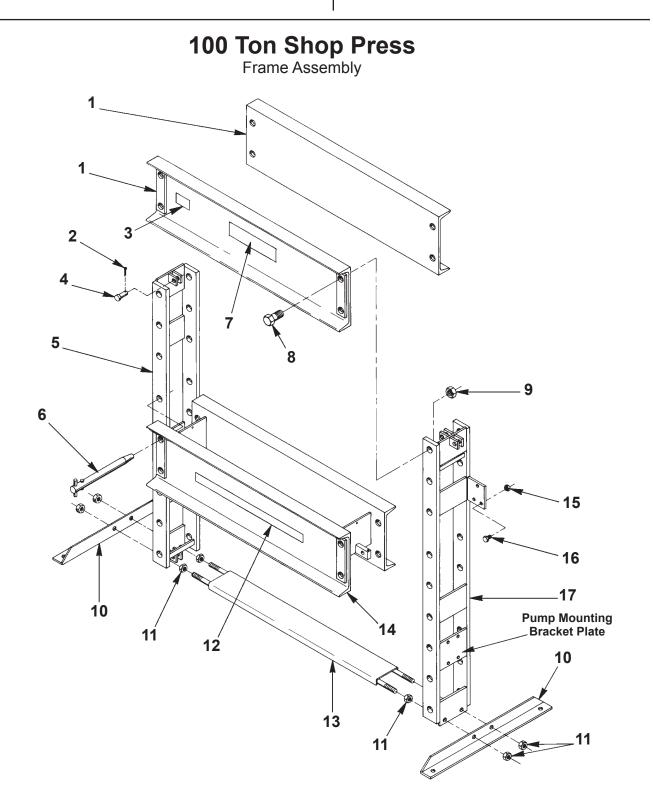


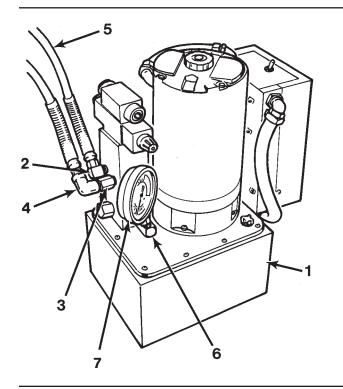
Parts List for:

1857 1858 1858-1P 60534 (press frame only)



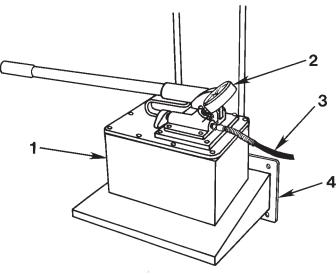
Parts List

ltem No.	Part No.	No. Req'd	Description	ltem No.	Part No.	No. Req'd	Description
1	43148	2	Upper Bolster	10	25849	2	Foot Angle
2	10472	3	Cotter Pin	11	10397	8	Hex Nut (¾-10)
			(¼ Dia. x 1½-in. Long)	12	46909	1	Warning Decal
3	206043	1	Instruction Decal	13	43176	1	Upright Spacer
4	16654	3	Clevis Pin	14	61144	1	Lower Bolster
5	51230	1	Upright, Left-Hand	15	10204	3	Hex Nut (%-16)
6	38166	4	Cross Pin	16	10049	3	Hex Hd. Cap Screw
7	11592	1	Trade Name Decal	10		Ū	(¾-16 x 1-in. Long)
8	204344	8	Special Cap Screw	17	51229	1	Upright, Right-Hand
9	10406	8	Hex Jam Nut (1½ -12; Torque to 275/300 ft. lbs.)				



61217 and 4064 Electric Pump

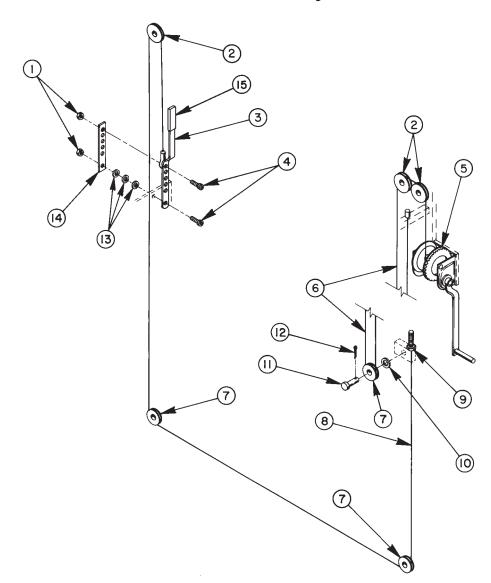
ltem	Part	No.	
No.	No.	Req'd	Description
1	61217	1	Electric Pump (Used on 1858)
	4064	1	Electric Pump (Used on 1858-1P)
2	10474	1	Elbow Fitting (90° x ¾ NPTF)
3	13828	1	Straight Fitting (% NPTF)
4	10647	1	Elbow Fitting (90° x 3/8 NPTF)
5	36888	2	Hyd. Hose, 10 ft.
6	10645	1	45° Street Elbow
7	10492	1	Gauge
		Not	Shown
	50931	1	Pump Mounting Bracket



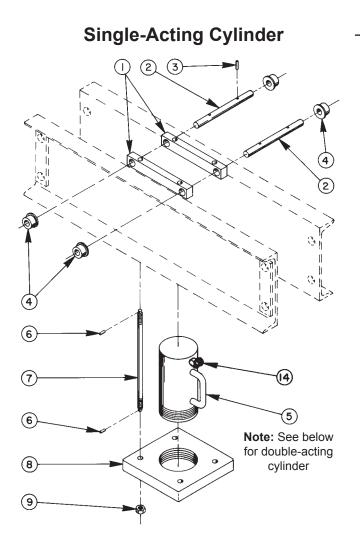
4008 Hand Pump

1 4009 1 Hand Dump (Head on 405	ltem No.	Part No.	No. Req'd	Description			
	1	4008	1	Hand Pump (Used on 1857)			
2 10492 1 Gauge	2	10492	1	Gauge			
3 303840 1 Hyd. Hose, 10 ft.	3	303840	1	Hyd. Hose, 10 ft.			
4 50931 1 Pump Mounting Bracke	4	50931	1	Pump Mounting Bracket			

Cable Assembly



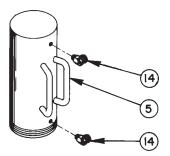
ltem No.	Part No.	No. Req'd	Description	Item No.	Part No.	No. Req'd	Description
1	12809	2	Lock Nut (1/4-20)		38200	1	Press Cable
2	16659	3	Pulley (3-in. O.D.)	9	10204	1	Hex Nut (3/8-16)
3	38579	1	Handle	10	12330	1	Washer
4	10020	2	Cap Screw	11	16654	3	Clevis Pin
			(¼-20 x 1¼-in. long)	12	10472	3	Cotter Pin
5	18895-1	1	Winch	13	12719	3	Washer
6	207043	1	Winch Cable	14	201929	1	Cable Strap
7	16653	3	Pulley (2½-in. O.D.)	15	17241	1	Handle Grip



Cylinder Mounting Assembly

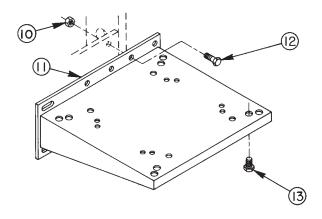
······································						
ltem	Part	No.				
No.	No.	Req'd	Description			
1	44419	2	Bar			
2	302551	2	Bar			
3	10982	4	Slotted Spring Pin (¼-in. dia. x 1½-in. long)			
4	206944	4	Roller			
5	52434	1	Single-Acting Cylinder (Used on 1857; includes Item 14)			
	51683	1	Double-Acting Cylinder (Used on 1858 and 1858-1P; includes Item 14)			
6	10585	8	Roll Pin (¼-in. dia. x 1-in. long)			
7	302549	4	Threaded Rod			
8	52451	1	Cylinder Mtg. Plate (Used on 1857)			
	51786	1	Cylinder Mtg. Plate (Used on 1858 and 1858-1P)			
9	10216	4	Hex Nut (¾-10 UNC)			
10	10204	2	Hex Nut (¾-16)			
11	50931	1	Pump Mounting Bracket			
12	10052	2	Hex Hd. Cap Screw (℁-16 x 1¼-in. long)			
13	10798	4	Hex Hd. Cap Screw (½-20 x ¾-in. long)			
14	10648	1	45° Elbow Fitting (included with 52434 Single-Acting Cylinder)			
		2	45° Elbow Fitting (included with 51683 Double-Acting			

Double-Acting Cylinder



Pump Mounting Bracket

Cylinder)



Refer to any operating instructions included with the product for detailed information about operation, testing, disassembly, reassembly, and preventive maintenance.

Items found in this parts list have been carefully tested and selected by OTC. **Therefore: Use only OTC replacement parts.**

Additional questions can be directed to the OTC Technical Services Department.