DATE

REVISED BULLETIN

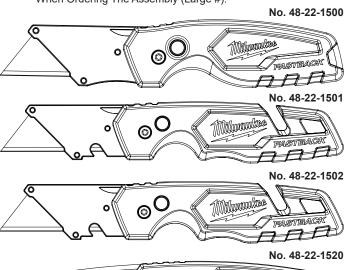
## SERVICE PARTS LIST

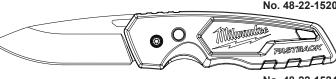
Milwaukee SPECIFY CATALOG NO. AND SERIAL NO. WHEN ORDERING PARTS

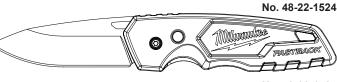
FASTBACK™ POCKET KNIVES			July 2	2019		
CATALOG NO.						
48-22-1500 FASTBACK™ Compact Flip Utility Knife 48-22-1501 FASTBACK™ Flip Utility Knife 48-22-1502 FASTBACK™ Flip Utility Knife w/ Strg 48-22-1520 FASTBACK™ 3" Flip Knife 48-22-1524 FASTBACK™ Camo Flip Knife	48-22-1525 48-22-1526 48-22-1530 48-22-1535 48-22-1540	FAST FAST FAST	BACK™ Hawkbill Flip Knife BACK™ Blunt Hawkbill Flip K BACK™ 3" Serrated Flip Knif BACK™ Camo 3" Serrated Flip BACK™ Flip Knife	е		

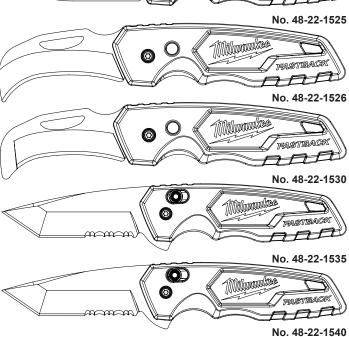
## $|00|_{\overline{0}}$

**EXAMPLE:**Component Parts (Small #) Are Included When Ordering The Assembly (Large #).



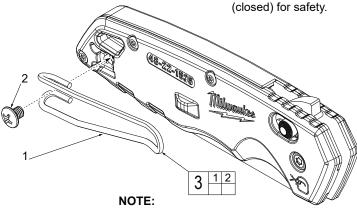






## NOTE:

No. 48-22-1535 is shown in this exploded view and may vary within the Fastback™ Knives. Prior to installing Belt Clip/Screw Service Kit #3 be sure that the blade of your *Fastback*™ Knife is folded



Apply a drop of non-permanent thread locking sealant (Loctite® 222 or the equivalent) to the thread of screw #2 prior to installation.

FIG.	PART NO.	DESCRIPTION OF PART	NO. REQ.
1		Belt Clip	(1)
2		M3 x 0.5 Pan Hd. Phillips Screw	(1)
3	14-46-1501	Belt Clip/Screw Service Kit	(1)