## SERVICE PARTS LIST

## BULLETIN NO. 54-00-6TKT

SPECIFY CATALOG NO. AND SERIAL NO. WHEN ORDERING PARTS

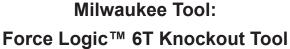
Cordless M18<sup>TM</sup> ForceLogic<sup>TM</sup> 6T Knockout Tool

CAT. NO. 2677-20

SERIAL NUMBER H09A

REVISED BULLETIN DATE Nov. 2021





2677-20 and applicable die sets, ball pull, coupler and quick connect anvil assy.

Due to the combination of hydraulics and electronics in this tool, service can only be performed at this Milwaukee *factory* Repair Center:

MILWAUKEE TOOL Central Repair 1401 Sycamore Avenue • Greenwood, MS 38930-7277

Please send your tool directly to this location for service.

Or

Via e-Service at: www.milwaukeetool.com/e-service

questions, please call 1.800.SAWDUST (1.800.729.3878)

Or

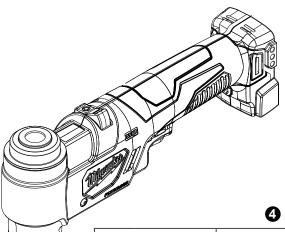
Return it to a MILWAUKEE *factory* Service Center location, freight prepaid and insured. A copy of the proof of purchase should be included with the return product.

If you have questions please contact Milwaukee Product Service at:

Product Technical Support via phone at: 262.783.8642

Or

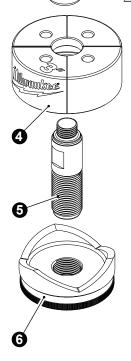
Via email at: METProductSupport @milwaukeetool.com



			Dies		Punches		Draw Studs			Capacity	
Conduit Size	Nominal Hole Size		Part Number	Description	Part Number	Description	<b>7/16"</b> 1/2" (13 mm) Pilot Hole	<b>3/4"</b> 7/8" (22 mm) Pilot Hole	<b>1-1/8"</b> 1-1/4" (32 mm) Pilot Hole	Stainless Steel	Mild Steel
1/2"	0.885"	(22.5 mm)	49-16-2660S	SS 1/2" die	49-16-2661S	SS 1/2" punch	49-16-2680			- 12 ga	10 ga
3/4"	1.115"	(28.3 mm)	49-16-2662	3/4" die	49-16-2663	3/4" punch		49-16-2681			
1"	1.362"	(34.6 mm)	49-16-2664	1" die	49-16-2665	1" punch		49-16-2681			
1-1/4"	1.701"	(43.2 mm)	49-16-2666	1-1/4" die	49-16-2667	1-1/4" punch		49-16-2681			
1-1/2"	1.951"	(49.6 mm)	49-16-2668	1-1/2" die	49-16-2669	1-1/2" punch		49-16-2681			
2"	2.416"	(61.4 mm)	49-16-2670	2" die	49-16-2671	2" punch		49-16-2681			
2-1/2"	2.914"	(74.0 mm)	49-16-2672	2-1/2" die	49-16-2673	2-1/2" punch			49-16-2682		
3"	3.539"	(89.9 mm)	49-16-2674	3" die	49-16-2675	3" punch			49-16-2682		
3-1/2"	4.044"	(102.7 mm)	49-16-2676	3-1/2" die	49-16-2677	3-1/2" punch			49-16-2682		
4"	4.544"	(115.4 mm)	49-16-2678	4" die	49-16-2679	4" punch			49-16-2682		

6

6



- No. 42-86-0026 Quick Connect Anvil Assembly
- **2** No. 42-90-0020 Coupler
- **3 No. 42-90-0010** Ball Pull

No. 42-55-0155 Blow Molded Case (not shown)

No. 12-20-0004 Service Nameplate (not shown)

No. 10-20-0798 Warning Label (not shown)

No. 49-16-2685 Adaptor For Milwaukee power unit to competitor dies and punches (not shown)

No. 49-16-2684 EXACT™ Adaptor For competitor power units to EXACT™ 2-1/2" to 4" dies (3/4" studs) (not shown)