Trakita 5" & 6" ANGLE GRINDERS

makita

POWERFUL 10.5 AMP MOTOR DELIVERS MORE OUTPUT FOR INCREASED PERFORMANCE Gear Housing Rotates 90° for Operator Convenience AC/DC Switch for use with Alternative Power Source Labyrinth Construction Seals the Motor from Dust and Debris by Creating a Complex set of Channels Prohibiting Contamination Externally Accessible Brushes for Greater Serviceability Soft Grip for more Comfort and Control Ideal for Welders, Fabricators, Masons, Maint/Repair etc. Refined Design at only 4.8 lbs.

PERFORMANCE



Powerful 10.5 AMP motor to handle the toughest applications



Protective Zig Zag varnish seals the motor from dust and debris for longer life



Externally accessible brushes for greater serviceability

CONVENIENCE



Large Single-Finger Trigger and soft grip for operator comfort

REFINED EXCELLENCE

makitå

Models GA5010Z (5") GA6010Z (6")

5" & 6" ANGLE GRINDERS

Models GA5010Z / GA6010Z

FEATURES & BENEFITS

- Powerful 10.5 AMP motor delivers more output for increased performance
- Gear housing rotates 90° for operator convenience
- Refined Design at only 4.8 lbs.
- AC/DC Switch for use with Alternative Power Source
- Labyrinth Construction Seals the Motor from Dust and Debris by Creating a Complex set of Channels Prohibiting Contamination
- Externally Accessible Brushes for Greater Serviceability
- Ideal for Welders, Fabricators, Masons, Maint/Repair etc.

STANDARD EQUIPMENT

GA5010Z

GA6010Z

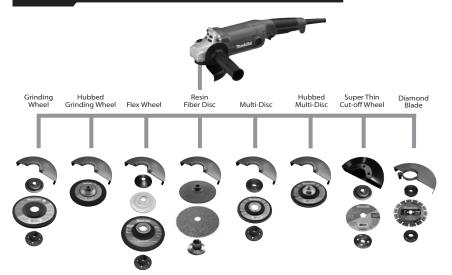
- 5" Grinding Wheel (741407-8)
- Side Handle (153504-2)
- Wheel Guard (125268-8)
- Inner Flange (224399-1)
- Lock Nut (2246584)
- Lock Nut Wrench (782424-9)

- 6" Grinding Wheel (A-80846)
- Side Handle (153504-2)
- Wheel Guard (165488-2)
 - Inner Flange (2243616)
 - Lock Nut (2246584)
 - Lock Nut Wrench (782424-9)

SPECIFICATIONS

	GA5010Z	GA6010Z
Grinding Wheel	5"	6"
Wire Cup Brush	3-1/2"	3-1/2"
Sanding Disc	5"	6"
No Load RPM	11,000	10,000
AMPS	10.5	10.5
Spindle Thread (11UNC)	5/8"	5/8''
Length	14"	14"
Net Weight	4.8	4.8

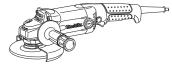
ACCESSORIES



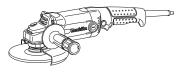
Warning: Consult owner/operator manual and adhere to all safety precautions for accessory items. Always use recommended guards. Failure to do so may result in serious injury or death. Refer to ANSI B7.1 and owner/operator manual for proper accessory mounting and grinding procedures and always wear ANSI Z87.1 eye protection.













Learn more about power grinders and rotary tools we have.