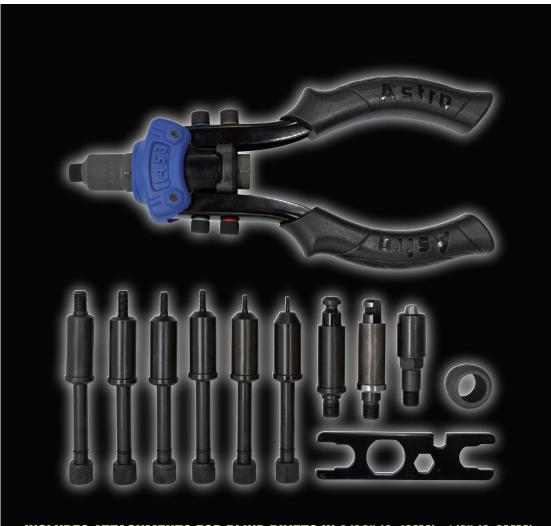


**Model # 1453** 

COMBINATION RIVET NUT & POP RIVET SETTER KIT



INCLUDES ATTACHMENTS FOR BLIND RIVETS IN 3/32" (2.4MM), 1/8" (3.2MM), 5/32" (4.0MM), 3/16" (4.8MM), AND 1/4" (6.4MM), RIVET NUTS IN M5, M6, M8, 10-24, 1/4", 5/16" AND ROUND AND RIGHT-ANGLE SHEET METAL NIBBLERS

Model 1453

**Includes : Shared Body** 

Rivet Assembly: Sizes 3/32" (2.4mm), 1/8" (3.2mm), 5/32" (4.0mm),

3/16" (4.8mm), and 1/4" (6.4mm)

Rivet Nut Assembly: Mandrel rod and nose sleeve in sizes

M5, M6, M8, 10-24, 1/4-20 and 5/16-18

Nibbler Assembly: Broach and sleeve in curved and square edge cutters

Multi-wrench Sleeve Nut

## TOOL-LESS QUICK CHANGE DESIGN EASILY TRANSFORMS BETWEEN POP RIVET, RIVET NUT AND NIBBLER FUNCTIONS















## COMBINATION

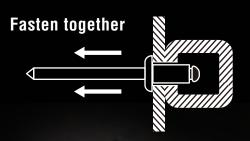
**RIVET NUT & POP RIVET SETTER KIT** 

- Tool-less quick change design easily transforms between pop rivet, rivet nut and nibbler functions
- Includes attachments for blind rivets in 3/32" (2.4mm), 1/8" (3.2mm), 5/32" (4.0mm), 3/16" (4.8mm), and 1/4" (6.4mm), rivet nuts in M5, M6, M8, 10-24, 1/4", 5/16" and round and right-angle sheet metal nibblers

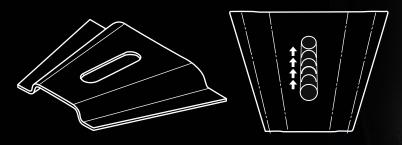


THE ULTIMATE SHEET-METAL FABRICATION TOOL

Install threaded nuts



Or hog out & re-shape sheet-metal holes all in one



Learn more about drills and drivers we have.