


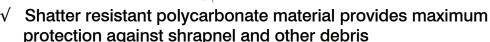
## AMERICANFORGE&FOUNDRY"

## Super Duty Shop Presses Featuring New Polycarbonate Design Protector Shield




- √ Welded construction for exceptional strength and durability
- √ Includes 2 pc press plate set and 10 pc pin and bearing press adapter set
- √ Dual air motor operation for faster pressing process
- √ Glycerin filled gauge accurately shows pressing force
- √ 7 position bed height configuration for ultimate operator flexibility
- √ Lateral head adjuster provides smooth side to side movement of the press head
- Heavy duty cable winch for effortless bed adjustment (Cable Winch featured on 50, 75, and 100 ton models)





- √ Standard on all Super Duty Shop Presses ending in "ASD"
- √ Need to update your old shop press? Order the following:
  - 850ASD-P Fits 20 ton Super Duty models
  - 852ASD-P Fits 30 ton Super Duty models
  - 854ASD-P Fits 50 ton Super Duty models
  - 856ASD-P Fits 75 ton Super Duty models
  - 859ASD-P Fits 100 ton Super Duty models



MODEL	CAPACITY (TONS)	RAM STROKE	OVERALL DIMENSIONS	BED DEPTH	BED WIDTH	THROAT DEPTH	THROAT WIDTH	WEIGHT (LBS)
850ASD	20	7.50"	35"Wx64"H	7.00"	19.25"	5.75"	10.75"	282 lbs.
852ASD	30	5.90"	40"Wx71"H	7.25"	21.50"	6.50"	15.00"	363 lbs.
854ASD	50	7.75"	54"Wx75"H	10.12"	28.75"	7.25"	16.75"	660 lbs.
856ASD	75	9.75"	57"Wx77"H	10.87"	31.50"	8.00"	19.75"	1030 lbs.
859ASD	100	11.58"	55"Wx84"H	13.50"	31.00"	9.00"	16.5"	1476 lbs